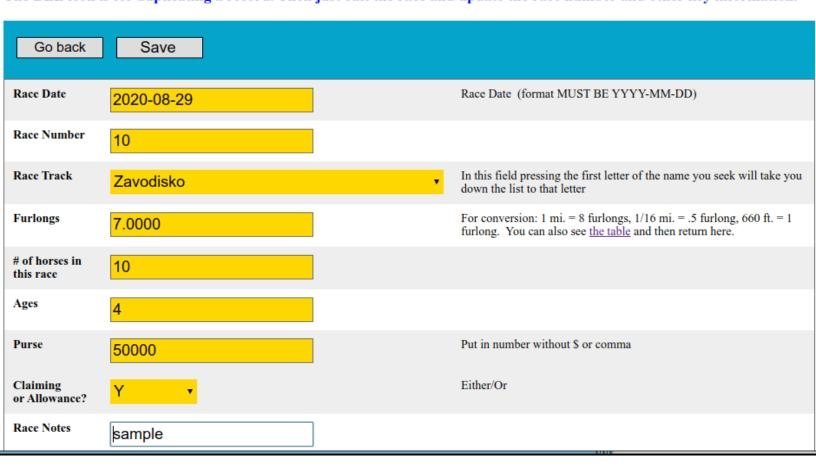
STEP 1: INPUT ESSENTIAL RACE INFORMATION

The Basic, Essential Data for the Races

Note: When adding or editing make sure all of the aqua fields have data, in correct format, before you Save or click "Go back" or you could lose the data. (If your browser has a "back" button use that instead of clicking "Go back". In Chrome use Alt+Left Arrow.) When you are finished editing a race you can just hit "enter" and the record will be saved. IMPORTANT: When inputting sample races put the letter "s" after the race number such as 1s, 12s, 3s etc.

The BEE icon is for duplicating a record. Then just edit the race and update the race number and other key information.



This input form is where you need to start because the Past Performances table is directly linked to this table and requires the basic data you input in this form in order for each race/horse to be included in the final computations.

STEP 2: INPUT PAST PERFORMANCES INFORMATION 🥀

Horse Past Performances and Current Race Data

Note: When adding or editing make sure all of the aqua fields have data, in correct format, before you Save or click "Go back" or you could lose the data. (If your browser has a "back" button use that instead of clicking "Go back". In Chrome use Alt+Left Arrow.) When you are finished editing a race you can just hit "enter" and the record will be saved.

The BEE icon is for duplicating a record. Then just edit the race and update the race number and other key information. (Helpful hint: Pick the one to duplicate with a horse name low in the alphabet so that lhe horse drop down list loads fast).

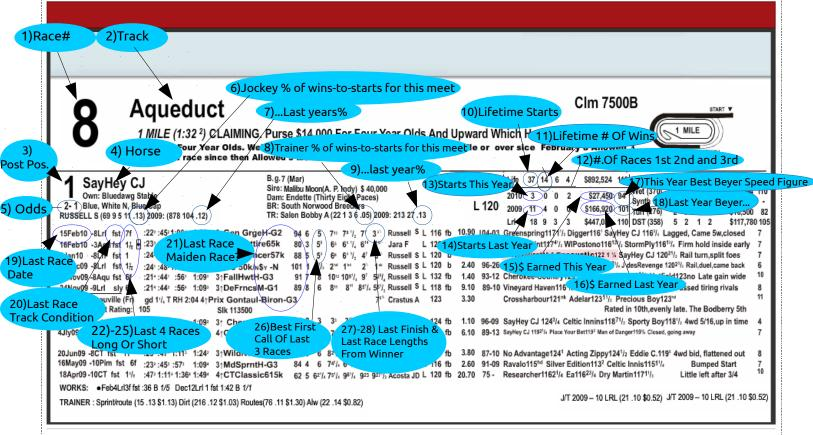
(Helpful hint: Pick the one to duplic	cate with a horse name low in the alphabet so that lhe	horse drop down list loads fast).
Go back Save		
1) Race Number	10	
2) Race Track	Zavodisko	In this field pressing the first letter of the name you seek will take you down the list to that letter. If your track is not in list you need to <u>ADD IT</u>
3) Post Position (Betting Number)	1	Gate starting position (is the order each horse is listed on the racing form)
4) Horse	Allaboutthedrama ▼	In this field pressing the first letters of the name you seek will take you down the list to those horses. (For horse names starting way down in the alphabet they take longer to load. Once the list comes up you can use the UP/DOWN or PAGE UP/PAGE DOWN). If your horse is not in list you need to ADD IT and then reopen this page
5) Current Race Odds	31	Put in odds as a single number; i.e. 4 to 1 is 41, 20 to 1 is 201, 1 to 10 is 110, 2 to 1 is 21, etc. At least put in the morning race odds, then if you are able to find out current odds from the tote board then replace this number with the most recent.
6) Jockey % of wins-to-starts for this meet	0.09	Input as decimal numbers only, for example .12, .0825 This is the first decimal number to the right of the jockey name
7) Last years % of wins-to- starts for this jockey	0.09	Input as decimal numbers only, for example .12, .0825 This is the next decimal number to the right of the jockey name
8) Trainer % of wins-to-starts for this meet	0.14	Input as decimal numbers only, for example .12, .0825 This is the first decimal number to the right of the trainer name
9) Last years % of wins-to- starts for this trainer	0.10	Input as decimal numbers only, for example .12, .08, .25 This is the next decimal number to the right of the trainer name
10) Lifetime Starts	39	
11) Lifetime Number Of Wins	4	
12) No.Of Races 1st 2nd and 3rd	4	
13) Starts This Year	14	
14) Starts Last Year	22	
15) Money Earned This Year	8050.00	use no dollar sign nor decimal
16) Money Earned Last Year	15000.00	use no dollar sign nor decimal
17) This Year Best Beyer Speed Figure	64	
18) Last Year Best Beyer Speed Figure	82	
19) Last Race Date	2020-05-05	Last Race Date (format MUST BE YYYY-MM-DD)
20) Last Race Track Condition	fst	Dirt fst wf gd sly my sl hy fr fast wet-fast good sloppy muddy slow heavy frozen Turf hd fin gd yl sf hy hard firm good yielding soft heavy Note: For synthetic put fin SEE PIC

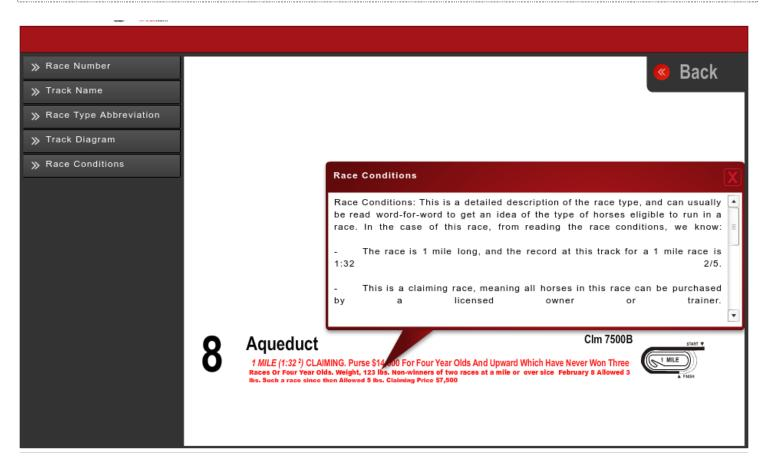
21) Last Race Maiden Race?	Υ •	If unsure, leave default
22) Last Race Long Or Short	S	>8 Furlongs = 1 Mile+=(Long) Put L, put S if <8 Furlongs
23) 2nd-to-Last Race Long Or Short	S	>8 Furlongs = 1 Mile+ =(Long) Put L, put S if <8 Furlongs
24) 3rd-to-Last Race Long Or Short	S	>8 Furlongs = 1 Mile+ =(Long) Put L, put S if <8 Furlongs
25) 4th-to-Last Race Long Or Short	S	>8 Furlongs = 1 Mile+ =(Long) Put L, put S if <8 Furlongs
26) Best First Call Of Last Three Races	1	
27) Last Finish	3	The horses last finish position(1 for 1st, 2 for 2nd, etc) This is in the section beneath and a little to the right of the trainer info., 7th column, with a number like 4 (with a smaller number superscript) SEE PIC
28) Last Race Lengths From Winner	1.50	This is the small superscript number next to Last Finish number. Use decimals for fractional numbers; For 1/2(.5), 1/4(.25), etc. (Also means lengths-won-by if the horse came in first). For "no"(nose) put .1, for "nk"(neck) put .2. If horse did not finish put -1(negative 1) SEE PIC
29) Date Of Last Win	2020-01-01	Date of the horses most recent win(format MUST BE YYYY-MM-DD) (If no wins, put 2015-01-01)
User Added Points	0	We recommend you put only UP TO 100 points depending on how YOU rate this horse. This will be used in the calculations
Horse Notes	7 year old	
Experts Selection?	N •	If unknown, leave the default
InternalID#	33	InternalID#

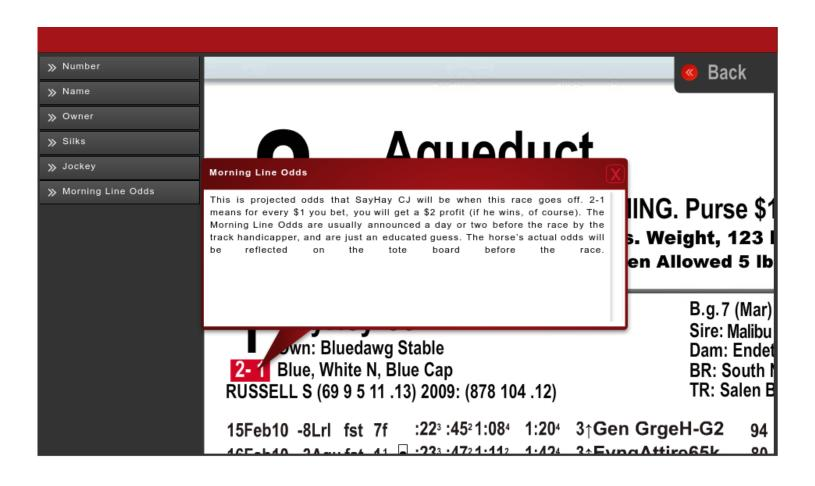


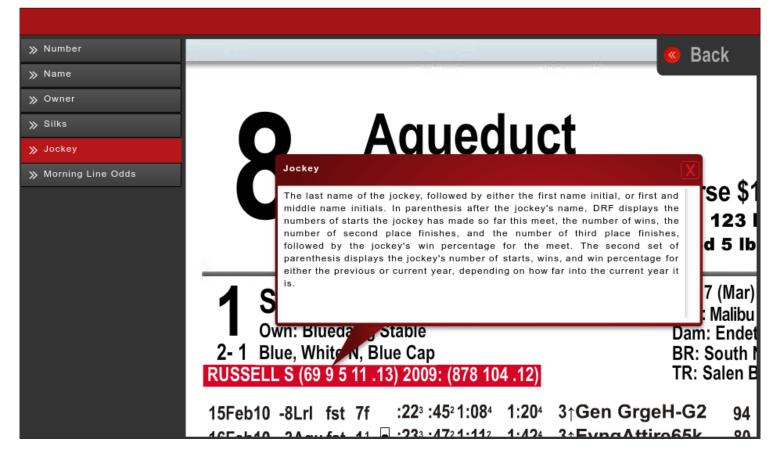
Horse Past Performances and Current Race Data

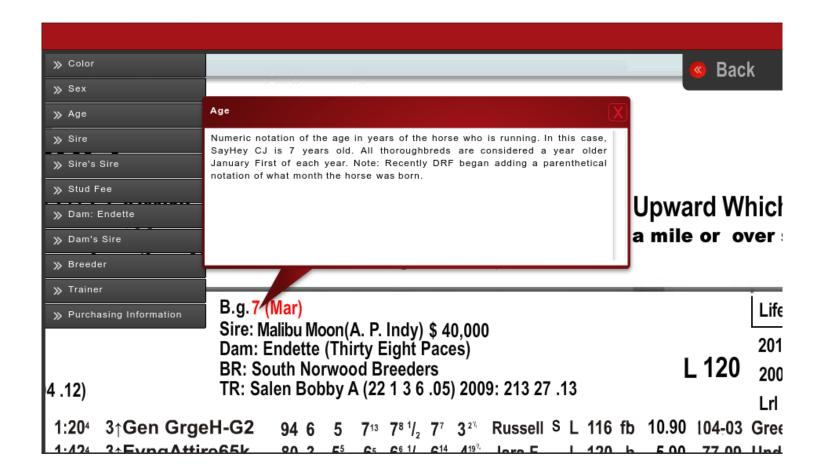
When you add or edit past performance information, here are the fields you need to fill out and where to find them on a DRF program:

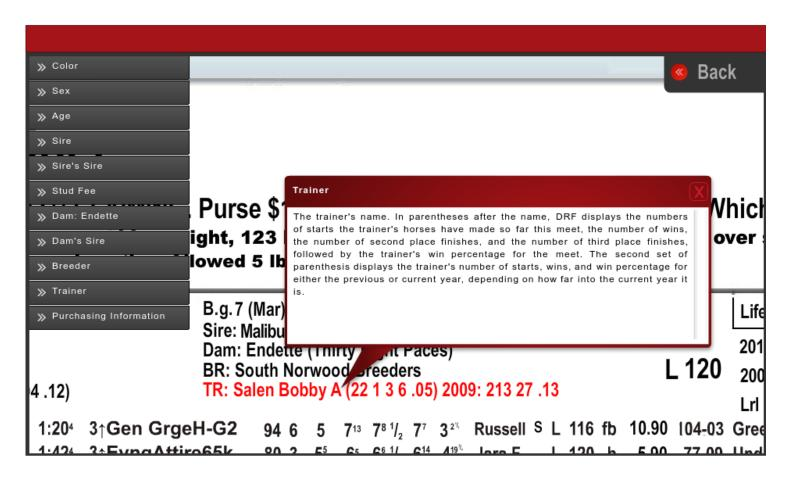


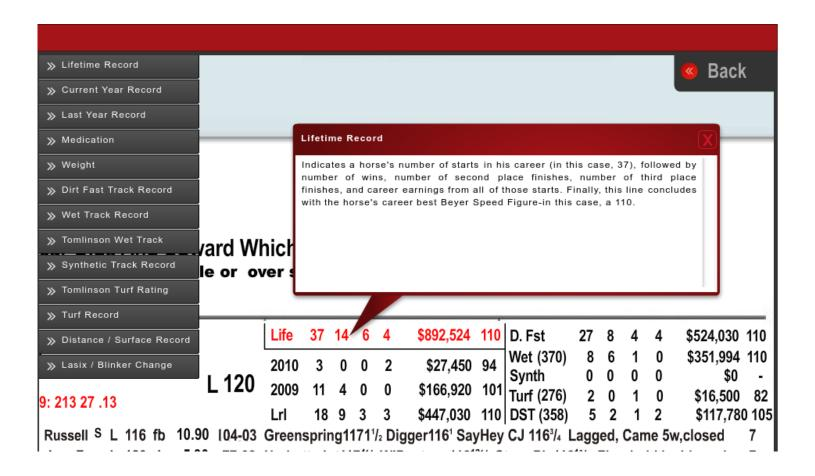


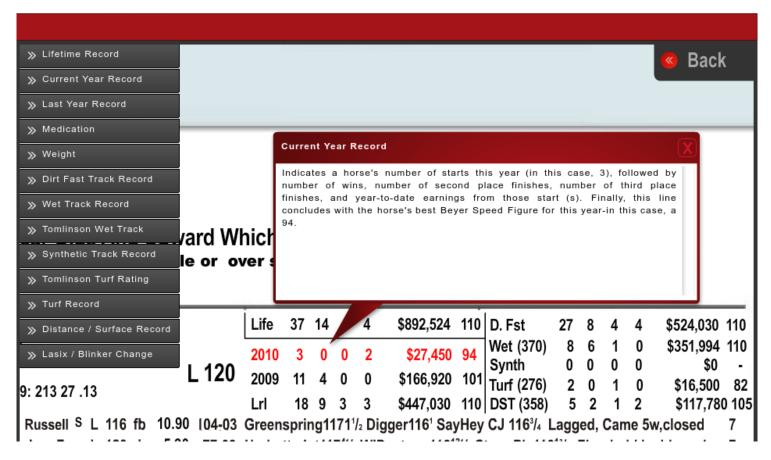


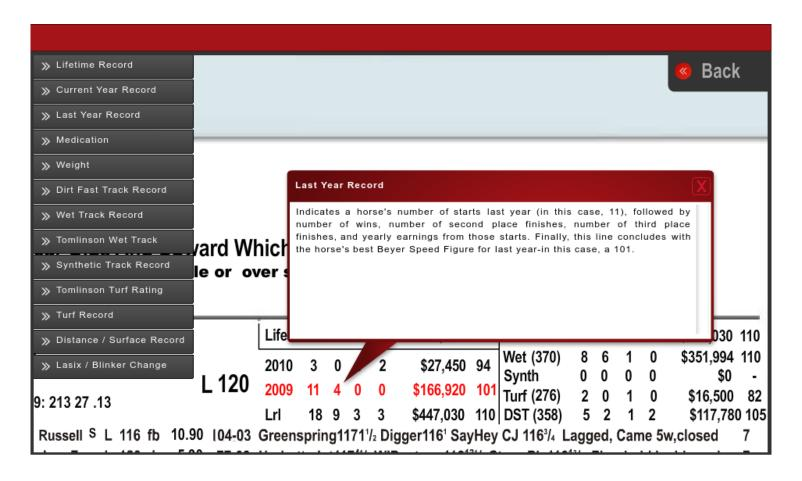





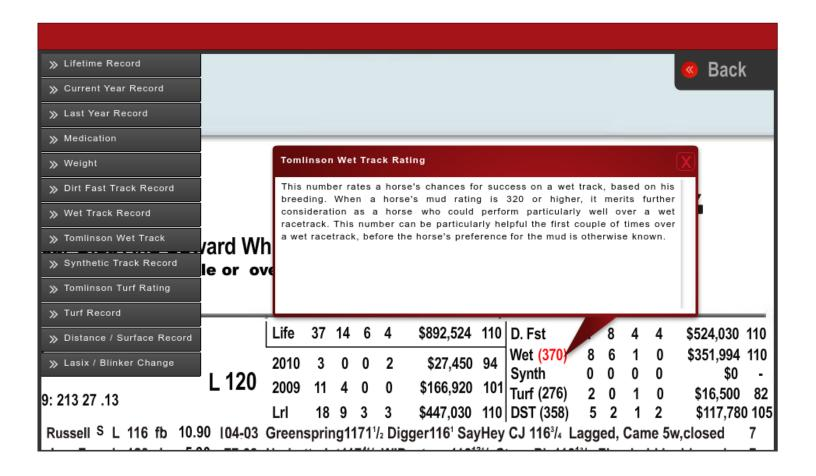


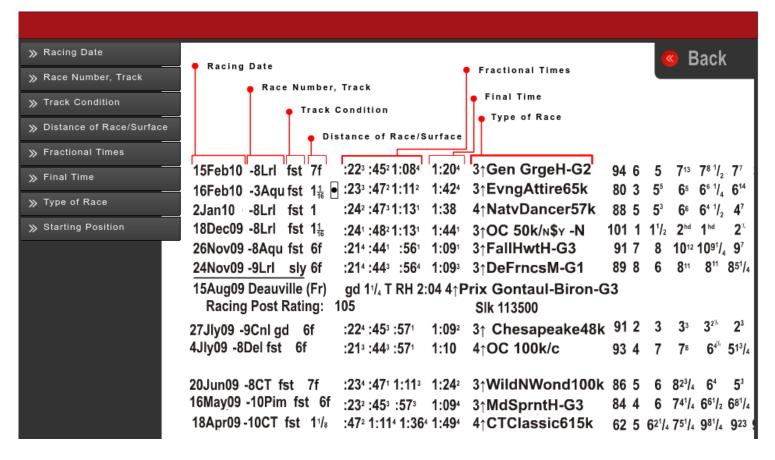


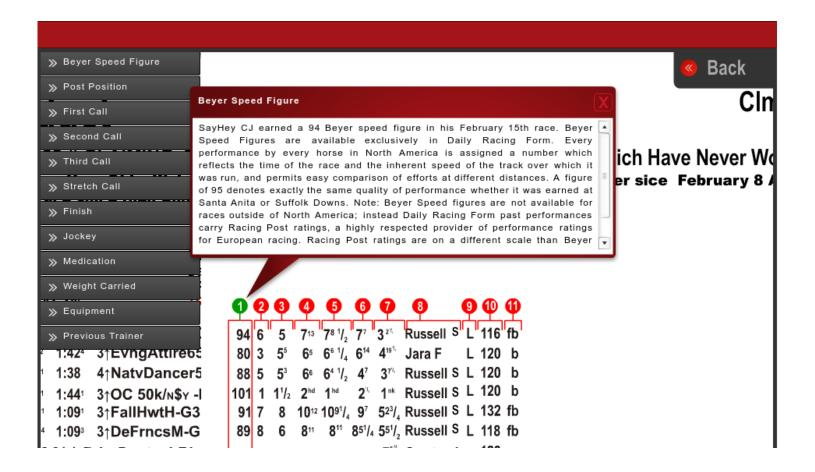












Input Current Race Basic Data

Input Past Performances Data